

1

X)

X)

Ô

49

50

FC

BORGLOCKS.COM



#### Borg Locks, market leader in the innovative design and manufacture of high quality mechanical access controls.



With an emphasis on functionality, performance and quality the Borg range of access controls enables us to supply a Borg locking solution to suit a wide range of applications.

performance.

With a host of security features and its stylish design Borg Locks have fast become the locksmiths choice.

Using premium grade components all models are extremely versatile and cycle tested, further guaranteeing their durability and strength.

Established for over 10 years Borg has been embraced by the Australian market for its quality, durability and



#### **Contents**

2000 Series
3000 Series
5000 Series
Marine Grade Series
Gate Lock Series
Accessories
Measurments
Quick Selection Guide

2



#### **BL2000SC** 60mm anti-thrust tubular latch

- 12mm bolt projection
- 70mm latches are also available

Also available in polished brass: **BL2000PB** 

The 2000 series is a range of fully mechanical pushbutton coded locks. The ergonomic design and simple operating procedure ensures access for authorised personnel only. Automatic locking until correct code is entered and an anti-thrust latch provide greater security.

Easy to fit, (fittings to suit doors up to 54mm thick) and with all parts and fittings included it is ideal for many different usage applications.

2

3

5

Y C

BORGLOCKS.COM

)9



**BL3500SC** Includes rim fixing deadbolt

#### **BL3700SC**

- Digital lock with key override
- 60mm anti-thrust tubular latch
- 70mm latches are also available
- 12mm bolt projection
- Easy grip knob design
- Yale keyway
- Keyed alike option

#### **BL3702SC**

- Digital lock with key override
- 28mm aluminium latch
- Easy grip knob design
- Yale keyway
- Keyed alike option



#### **BL2200SC**

- 60mm anti-thrust tubular latch
- 70mm latches are also available
- 12mm bolt projection
- Hold back

Also available in polished brass: **BL2200PB** 

IULS.	1463
2017	2017
0000	3000
4000	4000
55 60	0.0 0.0
XIIIIZ	X窗電Z
YMEC	YMEC
ACC COM	ALC: UNK
1000	1000
1000	

#### **BL2020SC**

- Back to back keypads
- Side specific (code must be entered from either side)
- 60mm anti-thrust tubular latch
- 70mm latches are also available
- 12mm bolt projection

#### **BL2002SC & BL2202SC**

- Separate anti-thrust bolt
- 28mm aluminium latch
- Ideal for 50mm section
- Latch compatible with electric strikes
- Reinforced latch & thrust bolt
- Backset of 28mm
- 15.5mm bolt projection
- Non-hold back (BL2002SC)
- Hold back (BL2202SC)

## **Main Features**

- New compact latch design
- Suitable for single and pairs of doors
- Perfect for shop fronts, offices & workshop entrances
- Different lengths of strike available
- Inside handle free at all times
- Fully reversible
- Easy code change procedure
- Suits doors from 35mm to 54mm thick and upto 80mm extension accessories

Gate

metal timber

- Tested to more than 50,000 cycles
- More than 8000 codes to choose from

Available finishes in selected models:

Timber



SC - satin chrome

Steel









Steel

- Suitable for internal use

Aluminium



3



The **3000 series** use the same pushbutton key pads as the 2000 series, but offers more model variations to suit a wider range of applications. They include key override model BL3700 enabling the code to be overridden by the key and rim fixing deadbolts (BL3500) for greater security, further demonstrating that Borg provides a model suitable for virtually every application.

6 YOOC BORGLOCKS.COM

## **Main Features**

- New compact latch design
- Suitable for single and pairs of doors
- Perfect for shop fronts, offices & workshop entrances
- Different lengths of strike available
- Inside handle free at all times
- Fully reversible
- Easy code change procedure
- Suits doors from 35mm to 54mm thick
- Tested to more than 50,000 cycles
- More than 8000 codes to choose from
- Suitable for internal use





9000

100

000

UU

#### **BL5001SS**

- 60mm anti-thrust tubular latch
- 12mm bolt projection

Also available in these finishes: **BL5001SC BL5001PB** 

#### The **5000 series** are designed for medium to heavy duty applications. Its full size lever handles with rubber insert for soft grip combined with its large 10 digit keypad enables the 5000 series to control access in a wide variety of applications.

Kev features include clutched handles which protects against forced entry and lock damage and optional free passage function.



#### **BL5101SS**

- Keypad and knob outside
- Knob inside
- Lever inside model also available on request
- 60mm anti-thrust tubular latch
- 12mm bolt projection

Also available in polished brass: **BL5101PB** 

#### **BL5151SC**

- Back to back keypads
- 60mm anti-thrust tubular latch
- 12mm bolt projection

- **BL5000SC**
- 60mm backset euro style Mortice lock
- 22mm double bolt throw
- Key lock-out Mortice lock supplied
- Fixed cam Euro cylinder not supplied

#### **BL5051SC**

- Back to back keypads
- 60mm anti-thrust tubular latch
- 12mm bolt projection

- **BL5050SC**
- Back to back keypads
- 60mm backset euro style mortice lock
- lock supplied

## **Main Features**

- Full size lever handles with soft grip rubber insert
- Clutch protection
- Optional free passage (if required)
- Large keypad with indented buttons
- Fully reversible

BORGLOCKS.COM

- Easy code change procedure
- Suits doors from 35mm to 54mm thick
- Tested to more than 100,000 cycles
- More than 8000 codes to choose from
- For medium to heavy usage areas

Gate

- Suitable for internal use
- Free passage function

#### Available finishes in selected models:



SC - satin chrome

Aluminium

Steel

SS - stainless steel





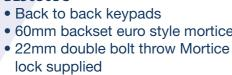
• Fully mechanical digital lock

**BL5201SC** 

- 60mm anti-thrust tubular latch
- 12mm bolt projection
- Full size straight lever handles with soft grip rubber insert Clutch protection

#### **Mortice Lock**





• Fixed cam Euro cylinder not supplied



Other 5000 series key features include clutched handles which protects against forced entry and lock damage, optional free passage function and versatility of different knob and lever configurations.



#### **Main Features**

- Optional free passage (if required)
- Indented buttons
- Fully reversible
- Easy code change procedure
- Suits doors from 35mm to 54mm thick
- Tested to more than 100,000 cycles
- More than 8000 codes to choose from
- For medium to heavy usage areas
- Suitable for internal use
- Free passage function



# Marineseries



#### BL2600MGBC

- 60mm anti-thrust stainless steel tubular latch
- Holdback facility

The **Marine Grade series** range of products have been developed specifically for marine applications. Manufactured using marine grade stainless steel all the internal parts have undergone extensive salt water testing and are guaranteed to resist corrosion.

A special 5 layer marine grade polished chrome finish is applied to the outer housing and knob lever which are guaranteed to resist corrosion for at least 2 years.



BL3100BLKSpring return internal handle



IDC

00

120

120

30

#### BL2620MGBC

- Back to back keypads
- 60mm anti-thrust stainless steel tubular latch

#### BL5001MG

- 8mm square drive suitable for mortice locks
- 60mm anti-thrust stainless steel
  tubular latch
- Curved lever design
- Free passage option

#### BL5051MG

- Back to back keypads
- 60mm anti-thrust stainless steel tubular latch
- Curved lever design
- Free passage option either side

BL5201MG

Marine series

- 60mm anti-thrust stainless steel tubular latch
- Straight lever design
- Free passage option

# 

## **Main Features**

- Fully mechanical marine grade digital lock
- salt-spray tested
- 316 grade stainless steel internal components
- 5 layer marine grade polished chrome finish
- Corrosion resistant
- Fully reversible
- Easy code change procedure
- Suits doors from 35mm to 54mm thick
- More than 8000 codes to choose from
- For medium to heavy usage areas (5000 series)

Gate

- Suitable for external use
- Finished in polished chrome
- Free passage function (5000 Series)







#### BL3175GATEK

- Key override (cylinder not supplied)
- Back to back keypads
- Back to back keypads
- Fixed cam Euro cylinder not supplied



Steel









6



The **Gate Lock series** is another new and unique product from borg which combines two marine grade keypads (Back to Back), with a special lockcase with anti ligature features and an adjustable latch bolt, designed to fit metal gates of various sizes and types.

This self locking system is design to be fully reversible, making it suitable for left or right handed gates. Using the two telescopic fixing screws supplied, makes the gatelock simple to fit to most gates.



#### **Main Features**

- Designed for external use
- Designed for use on metal gates with 40 or 50mm square posts
- Built-in mounting box
- Adjustable sprung latch
- Marine grade stainless steel internal components
- Easy grip anti-ligature handles
- Anti-climb housing
- 14 digit keypad
- Telescopic fixings supplied
- Fully reversible
- Easy code change procedure
- More than 8000 codes to choose from
- Extended latch available

Aluminium





## **Accessories**



#### BL002KIT

- Converts a LW 002 deadlock into a Borg 2000 series digital Lock
- Kit includes mounting plate, spindle and fixing screws
- Use existing deadlock body



#### BL3572KIT

- · Converts an existing Australian style Mortice lock into a Borg 2000 Series digital lock
- Kit includes mounting plate, keypad template, spindle and fixing screws
- Use existing Mortice lock body and internal furniture





- Converts an existing Australian style Mortice lock into a Borg 2000 Series digital lock
- Kit includes mounting plates, spindles and fixing screws
- Use existing Mortice lock body

#### BL3582KIT

- Converts an existing Australian style short backset Mortice lock into a Borg 2000 series digital lock
- Kit includes mounting plate, spindle and fixing screws
- Use existing Mortice lock body and internal furniture



#### BL3582KITBTB

- Converts an existing Australian style short backset Mortice lock into a Borg 2000 series digital lock
- Kit includes mounting plates, spindles and fixing screws
- Use existing Mortice lock body

#### 09351550 & 09351500

- Convert LW3572 (09351550) or LW3582 (09351500) with a Borg 2000 series digital lock with key override
- Kit includes mounting plate, keypad template, spindle & fixing screws
- Use existing Mortice lock and internal furniture

## **Accessories**







#### BL50013582K

**BLSPLT** 

BL50013572K

BL50013572KBTB

- 5000 series digital lock
- Suitable for outward opening doors only

#### **Keypads sold separately**

2000 Series BL2600KMG BL2000KPB BL2000KSC









• Replace a KNK entrance set with Borg 2000 series digital lock • Borg 2000 series digital lock not included • Kit includes 2 mounting plates

 Converts an existing Australian style Mortice lock into a Borg 5000 Series Digital Lock • Kit includes mounting plate, spindle and fixing screws • Use existing Mortice lock body and internal furniture

 Converts an existing Australian style Mortice lock into a Borg 5000 Series Digital Lock • Kit includes mounting plates, cover plate, spindles and fixing screws Use existing Mortice lock body

Converts an existing Australian style short backset Mortice lock into a Borg

• Kit includes mounting plate, spindle and fixing screws

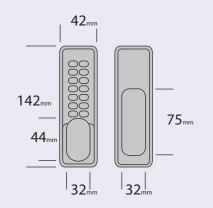
• Use existing Mortice lock body and internal furniture

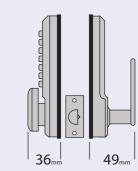
3000 Series 5000 Series BL3700KSC BL5000KMG BL5000KSC BL5000KSS

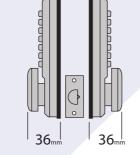




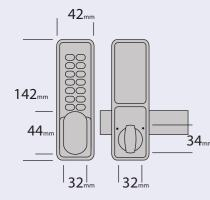
# 2000 series

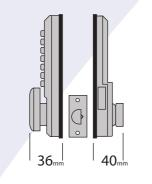


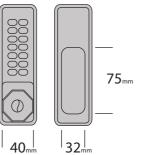


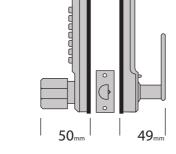


# **3000 series**

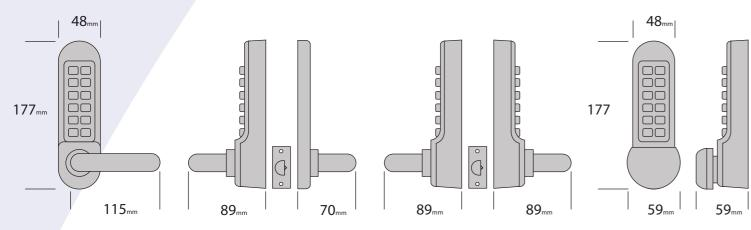




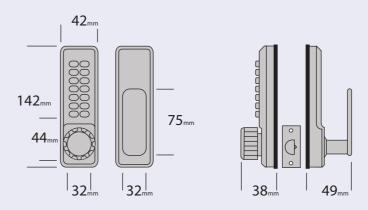


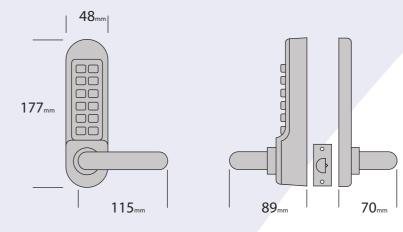


## 5000 series

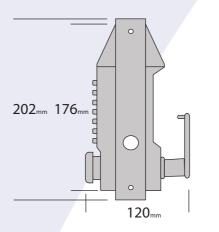


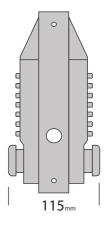
## **Marine series**





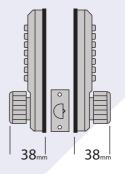
## **Gate series**

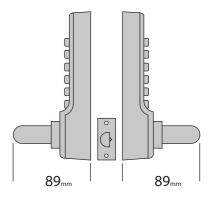


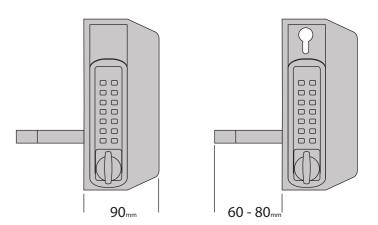














#### 42855100518 81,59890518 91,59255100518 **Quick Selection Guide** 4215E100518 \* 00515E60 OSSISE60 812289947289 812190947289 812190947289 1 LINERSETR \* 617268 93 478 61215421576 81315421576 813 AINELSE 18 \* 11NEOO18 SS1000518 SS4000ST8 >>>SINYOOOSTR 5 SINHOOSEIA > 804000218 >>>>JSYODOETR >>> 5 Std Aust. Mortice Lock Narrow Style Key Override (3582) Std Aust. Mortice Lock Narrow Style Back To Back (3582) Std Aust. Mortice Lock Narrow Style (3582) Std Aust. Mortice Lock Narrow Style (3582) Std Aust. Mortice Lock (3572) Std Aust. Mortice Lock Key Override (3572) Std Aust. Mortice Lock Back To Back (3572) Std Aust. Mortice Lock (3572) Std Aust. Mortice Lock Back To Back (3572) Lockwood 002 2000 Series 5000 Series

\*For Back to Back versions two keypads are required



