

U BRACKET INSTALLATION GUIDE

Please read the manual before use and keep for future referenc

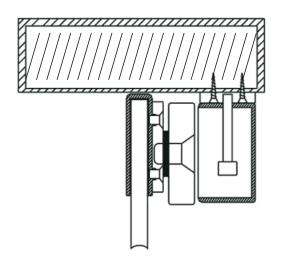


Specification

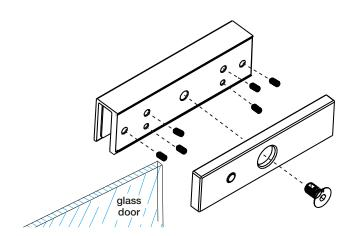
Model	Size (unit:mm)	Suitable For	Used With	Weight
NEBLB7 NEMLB7B	180L x 38W x 28H	Frameless glass door 10 -17mm Thickness	Neptune 280 Series Maglocks	0.32kg

Installation

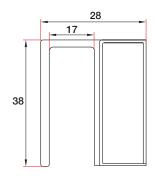
- 1. U bracket is required for when installing a Neptune 280 Series Maglock to a glass door.
- 2. Use the Allen key to fix the U bracket on to the glass door.
- 3. Fix the armature plate on to the U bracket.

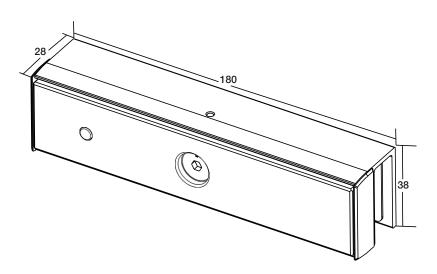


Pull glass door leaf (swing out)



U bracket installation





*Neptune 280 Series Maglock dimensions